## **Early**Reader

## **Hide From Meg**

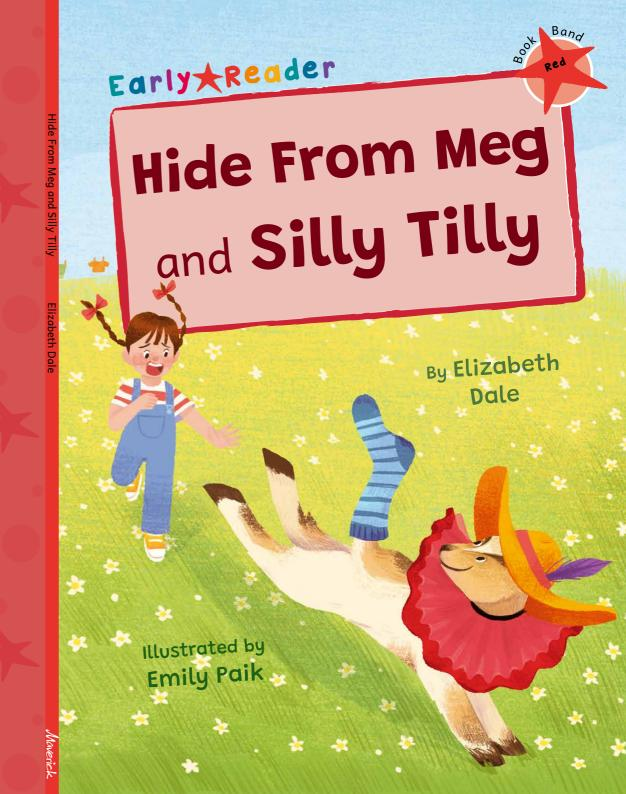
Can Meg spot Pip, Ruff and Bob?

## Silly Tilly

Tilly gets silly! What will Meg do?



RRP £6.99







# Hide From Meg and Silly Tilly





#### 'Hide From Meg' and 'Silly Tilly'

An original concept by Elizabeth Dale © Elizabeth Dale 2023

Illustrated by Emily Paik

#### **Published by MAVERICK ARTS PUBLISHING LTD**

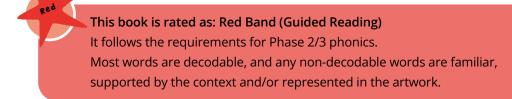
Studio 11, City Business Centre, 6 Brighton Road, Horsham, West Sussex, RH13 5BB © Maverick Arts Publishing Limited August 2023 +44 (0)1403 256941

A CIP catalogue record for this book is available at the British Library.

ISBN 978-1-84886-979-0



www.maverick books.co.uk



# Hide From Meg and Silly Tilly

By Elizabeth Dale


Illustrated by **Emily Paik** 



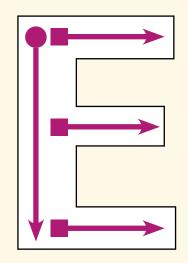
### The Letter E

Trace the lower and upper case letter with a finger. Sound out the letter.

Across, around



Down,
lift, cross,
lift, cross,
lift, cross



#### Some words to familiarise:



High-frequency words:

in the to I you up

#### Tips for Reading 'Hide From Meg'

- Practise the words listed above before reading the story.
- If the reader struggles with any of the other words, ask them to look for sounds they know in the word. Encourage them to sound out the words and help them read the words if necessary.
- After reading the story, ask the reader who hid in the bag first.

#### **Fun Activity**

Play Hide and Seek with someone.

## Hide From Meg

Pip pops in the shopping bag to hide from Meg.







Ruff hops in the shopping bag to hide from Meg.












Meg picks up the bag.



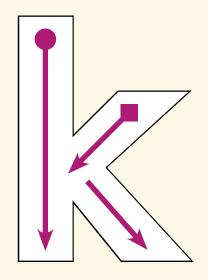




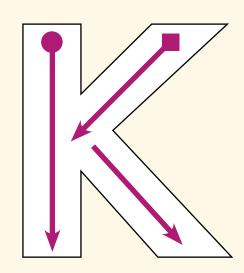
### The Letter K

Trace the lower and upper case letter with a finger. Sound out the letter.

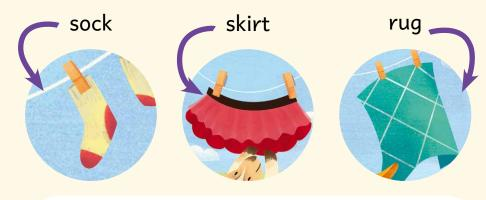
Down, lift, down, down



Down, lift, down, down



#### Some words to familiarise:



High-frequency words:


the puts on no up

#### Tips for Reading 'Silly Tilly'

- Practise the words listed above before reading the story.
- If the reader struggles with any of the other words, ask them to look for sounds they know in the word. Encourage them to sound out the words and help them read the words if necessary.
- After reading the story, ask the reader what colour the long sock is.

#### **Fun Activity**

Put your clothes on the wrong way, like Tilly!




Tilly puts the sock on.



Tilly gets the red skirt.

Tilly puts the skirt on.





Tilly gets the big hat.



Tilly puts the hat on.








Tilly puts the rug on.















The Institute of Education book banding system is a scale of colours that reflects the various levels of reading difficulty. The bands are assigned by taking into account the content, the language style, the layout and phonics. Word, phrase and sentence level work is also taken into consideration.

Maverick Early Readers are a bright, attractive range of books covering the pink to white bands. All of these books have been book banded for guided reading to the industry standard and edited by a leading educational consultant.



To view the whole Maverick Readers scheme, visit our website at www.maverickearlyreaders.com





Or scan the QR code above to view our scheme instantly!